SOSE BUSINESS PANEL SURVEY

Decreased

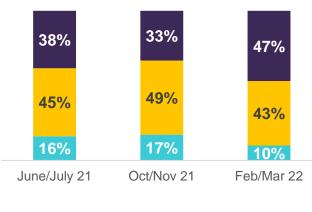


WAVE 3: February/March 2022

ECONOMIC CONFIDENCE AND OUTLOOK

Economic optimism was down on the previous wave. Net confidence* was -33, lower than the past two waves (-16 in Oct/Nov 21 and -22 in June/July 2021).).

Confidence in economic outlook for Scotland over last 6 months

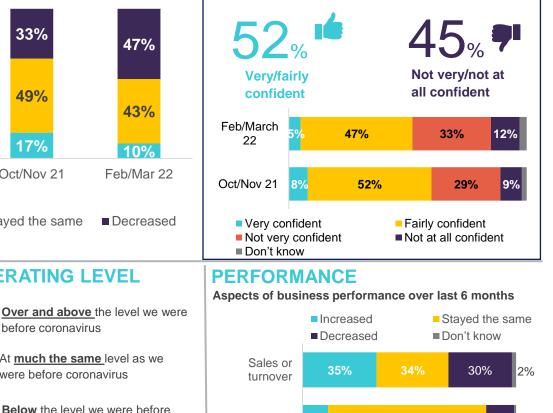


Stayed the same

CURRENT OPERATING LEVEL

Thinking about the next 12 months, confidence was lower than the previous wave (when 60% were confident and 38% not).

Confidence in economic outlook for Scotland over next 12 months



At much the same level as we 46% were before coronavirus

before coronavirus

Below the level we were before coronavirus

Levels of current operation remained relatively stable since October/November 2021.



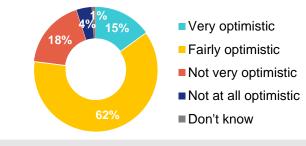
12%

Employment

Exports

77% of businesses were optimistic about their prospects in the next 12 months, 22% were not.

61%



Optimism was in line with the previous wave (when 77% were optimistic and 21% not).

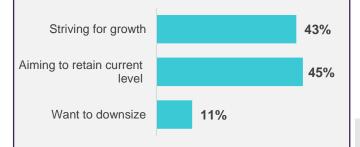
Current aspirations for the business

GROWTH ASPIRATIONS

Increased

21%

32%



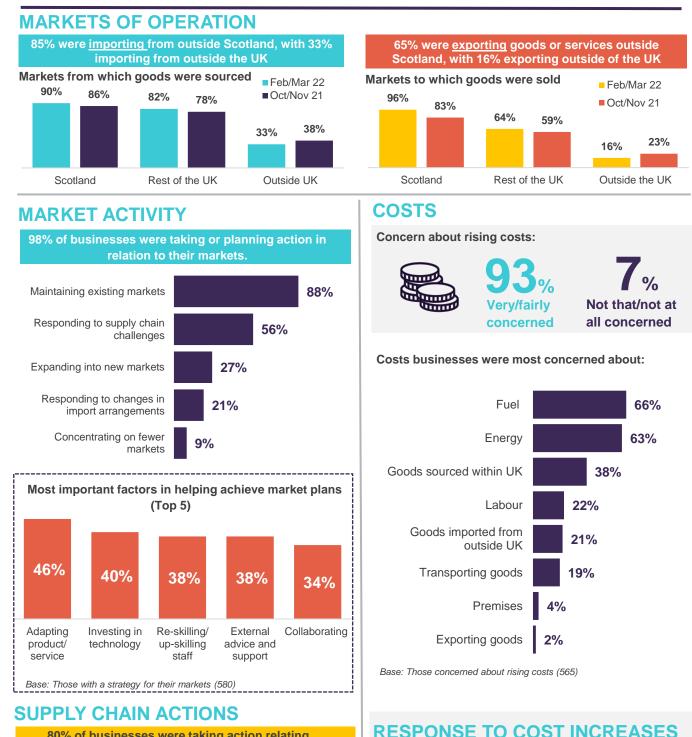


13%

27%

1%

5%



80% of businesses were taking action relating to their supply chain.





were increasing their prices in

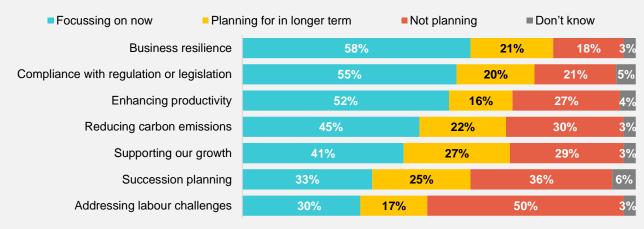
response to rising costs.

Actions being taken in response to cost increases

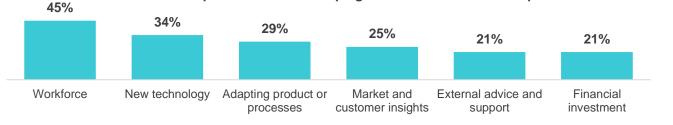
%

AREAS OF FOCUS

Aspects businesses were focussing on now, in the longer term, or not at all.



Most important factors in helping businesses achieve their plans:



WORKFORCE

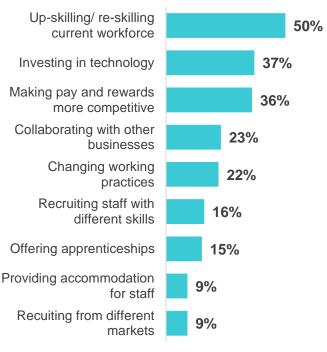
66 22% of businesses described themselves as women-led.



WORKFORCE ACTIONS

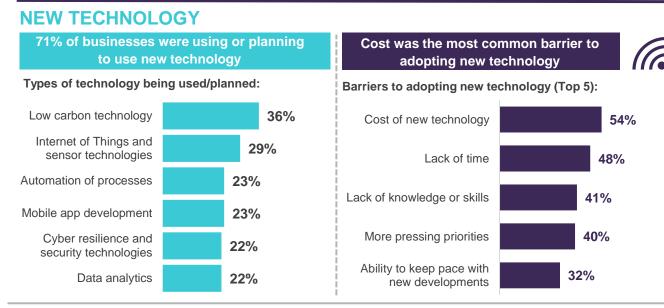
Of those employers facing workforce challenges, 66% were confident they could address them, while 32% were not.

Actions being taken in relation to workforce



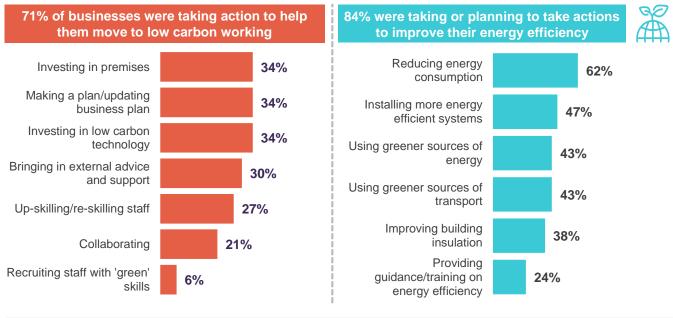
Base: All employers facing workforce challenges (319)

Base: All employers (490)

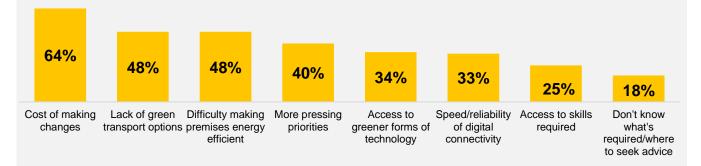


LOW CARBON

Barriers to low carbon working



Cost was the biggest barrier to moving to low carbon ways of working



NOTES: Survey fieldwork was conducted between 7th February and 6th April 2022, using telephone interviewing. In total 604 businesses and social enterprises participated. Findings are weighted to ensure a representative sample of the regional business base. Where percentages do not sum to 100%, this may be due to rounding, the exclusion of 'don't know' categories, or multiple answers